## **RBPCX, RBPCX2**

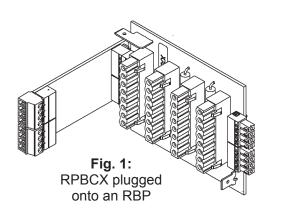
Installation and Operation Instructions

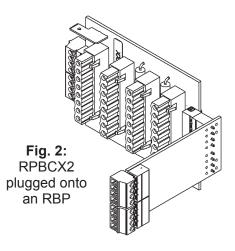


rev. 10/16/15

## Identification

In some congested panels it is difficult to reach the connectors on the ends of the RBP - Repeater Backplanes. The RBPCX and RBPCX2 bring the connectors out from deep in the panel to the repeater board level where they are easy to access. converter.





## Termination

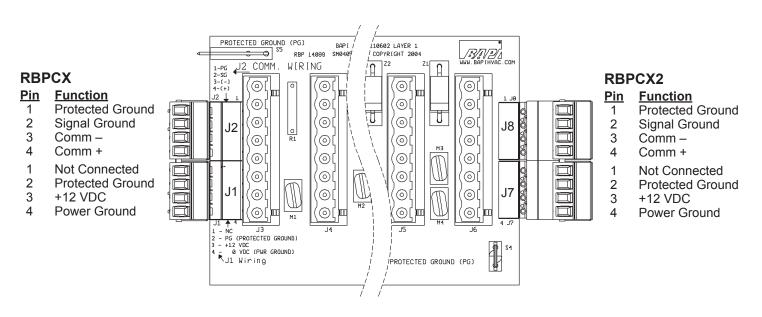


Fig. 3: RBPCX and RBPCX2 Wiring

## Specifications

Field Wiring Terminals: Pluggable screw terminals, 14-28 Gauge

Specifications subject to change without notice.